

## **Blood Vessels in the Skin**

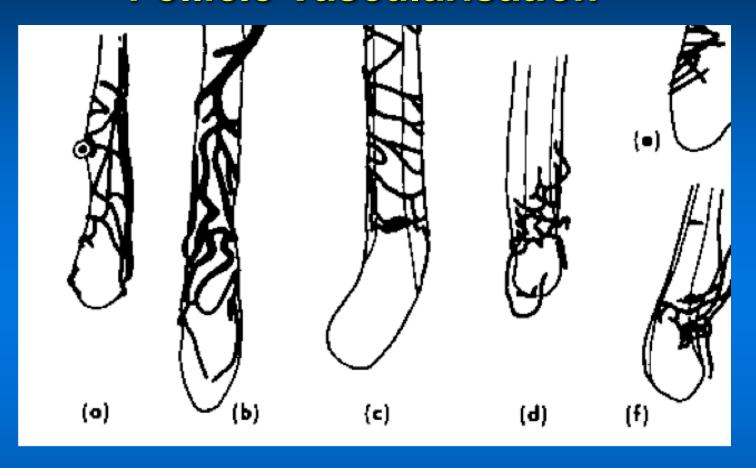
Produced for the CRC for Premium Quality Wool undergraduate program by; Dr. Janelle Hocking Edwards, The University of Western Australia.

www.woolwise.com




© 1999, Wool CRC

## **Follicle Vascularisation**





## **Dermal Papilla Vascularisation**





## Blood vessel distribution in the skin of sheep

**Arterioles/venules** 

**Capillaries** 

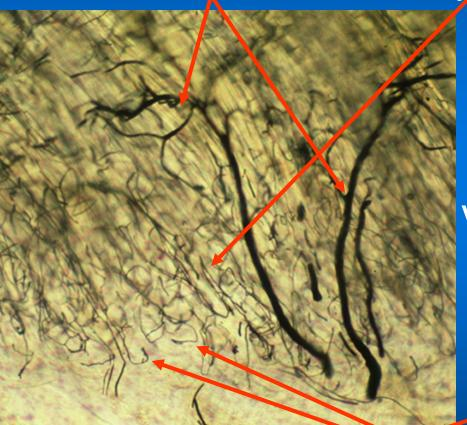
CRC

for

Premium

Quality

Wool





40µm

**Vessels surrounding follicle** 



40µm

<u>100µm</u>

**Dermal papilla vessels**